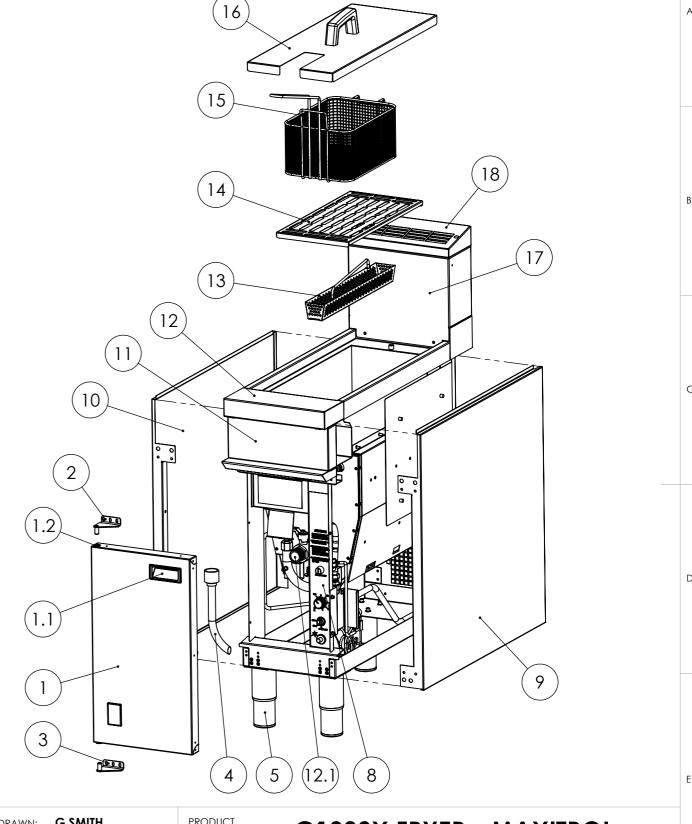
			ı
ITEM		DESCRIPTION	SPARES No
1		DOOR ASSEMBLY	537580002
	1.1	DOOR HANDLE	537580003
	1.2	DOOR HINGE BUSH ( x 2 )	536060036
2		DOOR HINGE - TOP	537580004
3		DOOR HINGE - BOTTOM	537580005
4		DRAIN TUBE ASSEMBLY	535710015
5		ADJUSTABLE FOOT	535480067
6		CASTOR - BRAKED - NOT SHOWN	531882040
7		CASTOR - FIXED - NOT SHOWN	531882020
8		CONTROLS INDICATION LABEL	535580001
9		OUTER SIDE PANEL - RH	537580006
10		OUTER SIDE PANEL - LH	537580007
11		CONTROL PANEL	537580008
12		HOB/PAN ASSEMBLY C/W INSULATION & DRAIN VALVE	537580009
	12.1	DRAIN VALVE ASSEMBLY	534510060
13		PAN STRAINER	535670009
14		FISH PLATE	535570003
15		BASKET	531312010
16		DUST COVER	537580010
17		FLUE FRONT PANEL	537580011
18		FLUE CAPPER	537580012



### PRODUCTION ISSUE


ISSUE	MOD No	ALTERATION	DRAWN BY	DATE
Α	1579	ISSUED FOR PRODUCTION	G.SMITH	27/06/16

NO REPRODUCTION OR PUBLICATION OF THIS DRAWING MAY BE MADE AND NO ARTICLE MAY BE MANUFACTURED OR ASSEMBLED IN ACCORDANCE WITH THIS DRAWING WITHOUT PRIOR WRITTEN CONSENT. THIS PROHIBITION IS A TERM OF ANY CONTRACT RELATING TO THIS DRAWING. RIGHTS RESERVED UNDER THE COPYRIGHT ACT 1956 AS AMENDED MY THE DESIGN COPYRIGHT ACT 1968

IF IN DOUBT ASK DO NOT SCALE

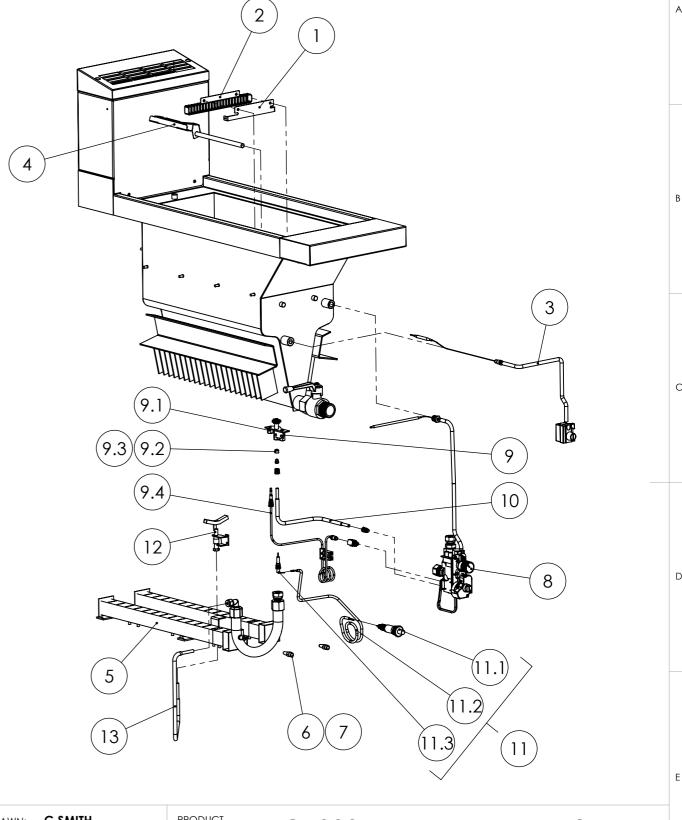
UNLESS OTHERWISE SPECIFIED: DIMENSIONS ARE IN MILLIMETERS TOLERANCES: LINEAR: ±0.5mm ANGULAR: ±0.5 DEG

DEBUR AND BREAK SHARP EDGES



DRAWN: <b>G.SMITH</b>	PRODUCT C1000V EI	OVED ANAVITDOL		
DATE: 24/04/14	G 1000X FI	RYER - MAXITROL		
DATE: <b>24/06/16</b> SCALE:	SPARE	S - FITMENTS		
MATL:		DRAWING NUMBER	ISSUE	
THICKNESS:	FINISH:	AD50757	•	
BIN No:	PART No:	AD52757	А	

ITI	ĘΜ	DESCRIPTION	SPARES No
1		OPERATING STAT PHIAL MOUNTING BRACKET	535580006
2		OPERATING STAT PHIAL COVER	535580007
3		SAFETY THERMOSTAT	535580008
4		SAFETY STAT PHIAL MOUNT BRACKET	535670018
5		BURNER ASSEMBLY (NO INJECTORS)	535670019
6		BURNER INJECTORS ( x 2 ) - NAT GAS	535670020
7		BURNER INJECTORS ( x 2 ) - PROPANE	535570004
8		GAS CONTROL VALVE C/W FITTINGS - NAT & PROPANE	535580017
9		PILOT ASSEMBLY - NAT & PROPANE	535580013
	9.1	3 FLAME PILOT	530760007
	9.2	PILOT INJECTOR - NAT GAS	537350013
	9.3	PILOT INJECTOR - PROPANE	537350014
	9.4	THERMOCOUPLE	535670024
10		PILOT PIPE C/W FITTINGS	535570005
11		SPARK IGNITOR ASSEMBLY	535670026
	11.1	SPARK IGNITOR	535010000
	11.2	SPARK IGNITOR CABLE	535710115
	11.3	SPARK ELECTRODE	537350007
12		CROSS LIGHTER ASSEMBLY - NAT & PROPANE	535670027
	12.1	CROSS LIGHTER INJECTOR - NAT GAS (NOT SHOWN)	535710091
	12.2	CROSS LIGHTER INJECTOR - PROPANE (NOT SHOWN)	531300070
13		CROSS LIGHTER PIPE C/W FITTINGS	535720080
14		GAS GOVERNOR - NAT GAS (NOT SHOWN)	535820026



## PRODUCTION ISSUE

ISSUE	MOD No	ALTERATION	DRAWN BY	DATE
Α	1579	ISSUED FOR PRODUCTION	G.SMITH	28/06/16

NO REPRODUCTION OR PUBLICATION OF THIS DRAWING MAY BE MADE AND NO ARTICLE MAY BE MANUFACTURED OR ASSEMBLED IN ACCORDANCE WITH THIS DRAWING WITHOUT PRIOR WRITTEN CONSENT. THIS PROHIBITION IS A TERM OF ANY CONTRACT RELATING TO THIS DRAWING. RIGHTS RESERVED UNDER THE COPYRIGHT ACT 1956 AS AMENDED MY THE DESIGN COPYRIGHT ACT 1968

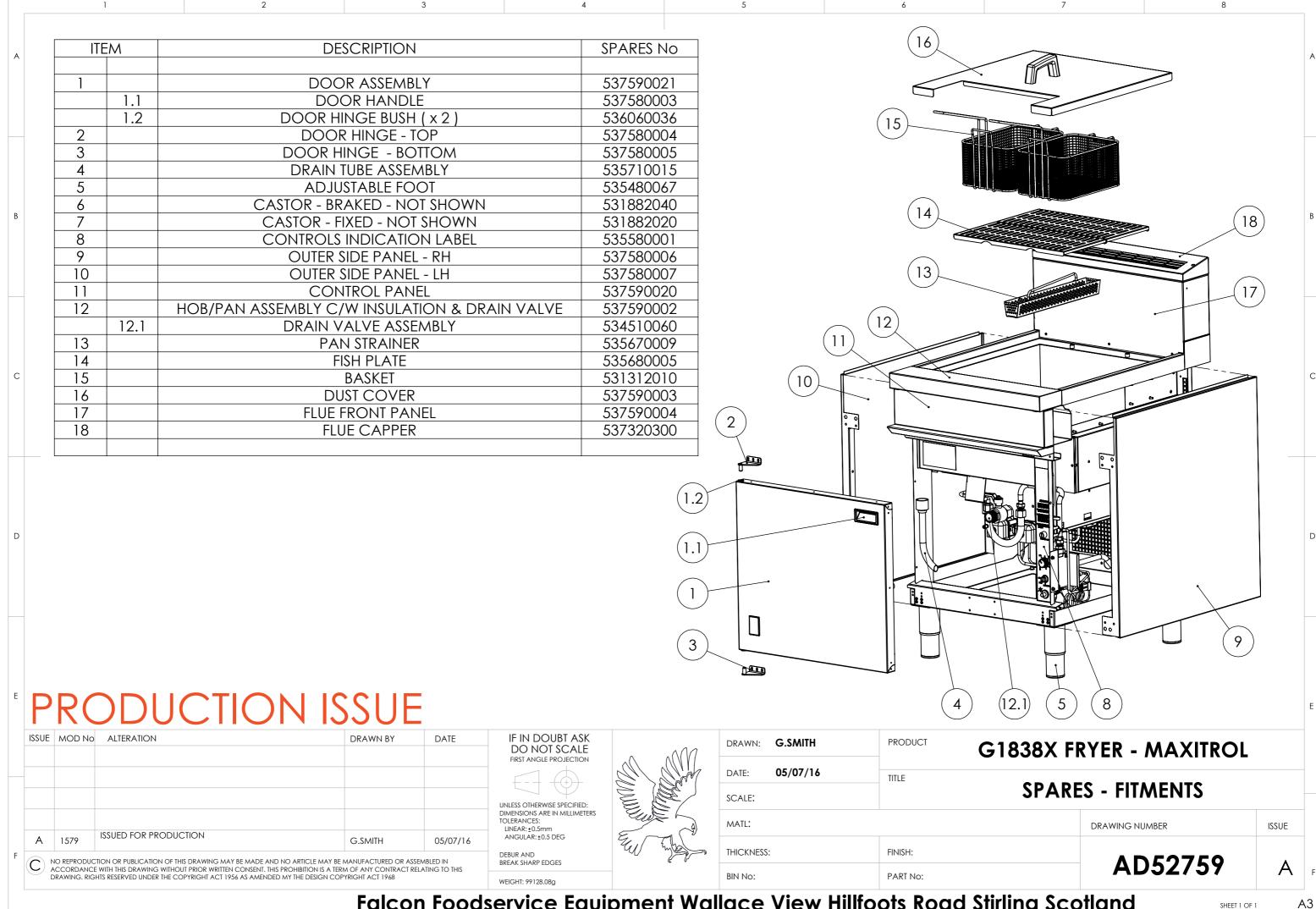
IF IN DOUBT ASK DO NOT SCALE

UNLESS OTHERWISE SPECIFIED: DIMENSIONS ARE IN MILLIMETERS TOLERANCES: LINEAR: ±0.5mm ANGULAR: ±0.5 DEG

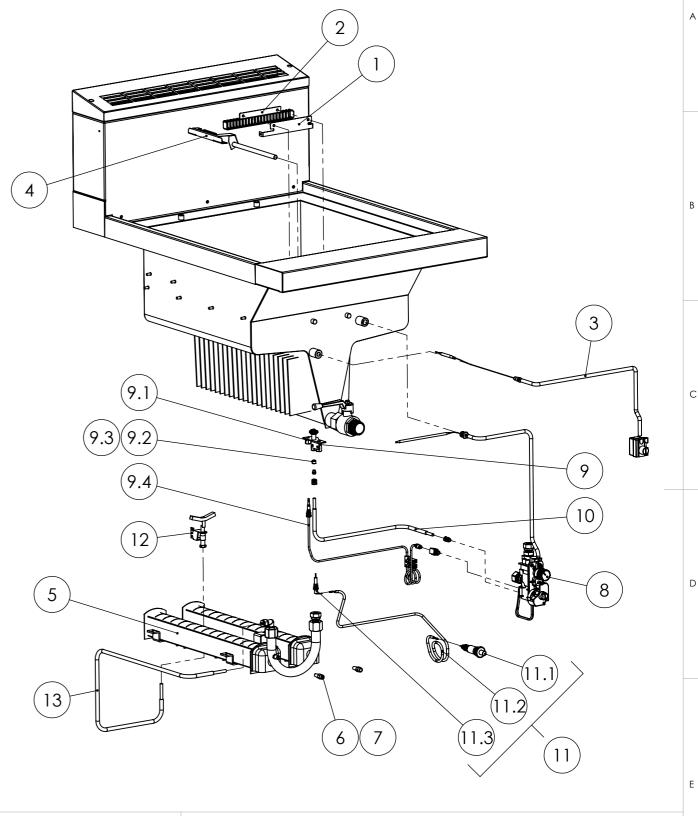
DEBUR AND BREAK SHARP EDGES



	DRAWN: G.SMITH	PRODUCT G1808X FI	RYER - MAXITROL	
	DATE: <b>27/06/16</b>	TITLE		
	SCALE:	SPARES	S - CONTROLS	
	MATL:		DRAWING NUMBER IS	SSUE
9	THICKNESS:	FINISH:	AD52758	
	BIN No:	PART No:	AD32/30	А



			'
ITE	ΕM	DESCRIPTION	SPARES No
1		OPERATING STAT PHIAL MOUNTING BRACKET	535580006
2		OPERATING STAT PHIAL COVER	535580007
3		SAFETY THERMOSTAT	535580008
4		SAFETY STAT PHIAL MOUNT BRACKET	535670018
5		BURNER ASSEMBLY (NO INJECTORS)	535580009
6		BURNER INJECTORS ( x 2 ) - NAT GAS	535580010
7		BURNER INJECTORS ( x 2 ) - PROPANE	535580011
8		GAS CONTROL VALVE C/W FITTINGS - NAT & PROPANE	535580012
9		PILOT ASSEMBLY - NAT & PROPANE	535580013
	9.1	3 FLAME PILOT	530760007
	9.2	PILOT INJECTOR - NAT GAS	537350013
	9.3	PILOT INJECTOR - PROPANE	537350014
	9.4	THERMOCOUPLE	535670024
10		PILOT PIPE C/W FITTINGS	535580014
11		SPARK IGNITOR ASSEMBLY	535670026
	11.1	SPARK IGNITOR	535010000
	11.2	SPARK IGNITOR CABLE	535710115
	11.3	SPARK ELECTRODE	537350007
12		CROSS LIGHTER ASSEMBLY - NAT & PROPANE	535670027
	12.1	CROSS LIGHTER INJECTOR - NAT GAS (NOT SHOWN)	535710091
	12.2	CROSS LIGHTER INJECTOR - PROPANE (NOT SHOWN)	531300070
13		CROSS LIGHTER PIPE C/W FITTINGS	531300130
14		GAS GOVERNOR - NAT GAS (NOT SHOWN)	535480015
		,	



# PRODUCTION ISSUE

ISSUE	MOD No	ALTERATION	DRAWN BY	DATE
Α	1579	ISSUED FOR PRODUCTION	G.SMITH	07/07/16

NO REPRODUCTION OR PUBLICATION OF THIS DRAWING MAY BE MADE AND NO ARTICLE MAY BE MANUFACTURED OR ASSEMBLED IN ACCORDANCE WITH THIS DRAWING WITHOUT PRIOR WRITTEN CONSENT. THIS PROHIBITION IS A TERM OF ANY CONTRACT RELATING TO THIS DRAWING. RIGHTS RESERVED UNDER THE COPYRIGHT ACT 1956 AS AMENDED MY THE DESIGN COPYRIGHT ACT 1968

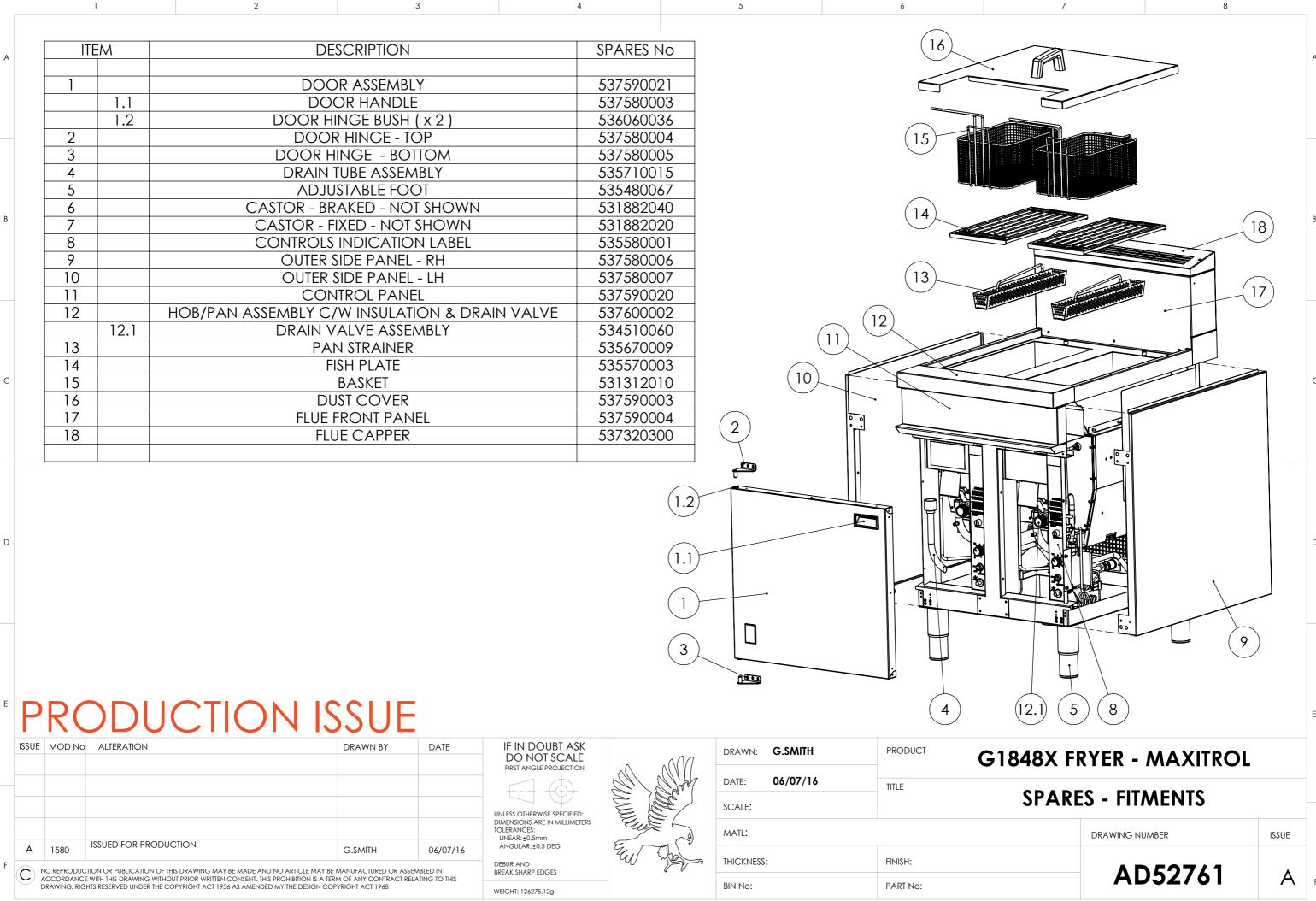
IF IN DOUBT ASK DO NOT SCALE

UNLESS OTHERWISE SPECIFIED:
DIMENSIONS ARE IN MILLIMETERS
TOLERANCES:
LINEAR: ±0.5mm ANGULAR: ±0.5 DEG

DEBUR AND BREAK SHARP EDGES



	DRAWN: <b>G.SMITH</b>	PRODUCT G1838X F	RYER - MAXITROL	
	DATE: 07/07/16	TITLE		
	SCALE:	SPARE	S - CONTROLS	
	MATL:		DRAWING NUMBER ISS	UE
7)	THICKNESS:	FINISH:	AD507/0	_
	BIN No:	PART No:	AD52760	A



Α3

	M	DESCRIPTION	SPARES No
1		OPERATING STAT PHIAL MOUNTING BRACKET	535580006
2		OPERATING STAT PHIAL COVER	535580007
3		SAFETY THERMOSTAT	535580008
4		SAFETY STAT PHIAL MOUNT BRACKET	535670018
5		BURNER ASSEMBLY (NO INJECTORS)	535670019
6		BURNER INJECTORS ( x 2 ) - NAT GAS	535670020
7		BURNER INJECTORS ( x 2 ) - PROPANE	535570004
8		GAS CONTROL VALVE C/W FITTINGS - NAT & PROPANE	535580017
9		PILOT ASSEMBLY - NAT & PROPANE	535580013
	9.1	3 FLAME PILOT	530760007
	9.2	PILOT INJECTOR - NAT GAS	537350013
	9.3	PILOT INJECTOR - PROPANE	537350014
	9.4	THERMOCOUPLE	535670024
10		PILOT PIPE C/W FITTINGS	535570005
11		SPARK IGNITOR ASSEMBLY	535670026
	11.1	SPARK IGNITOR	535010000
	11.2	SPARK IGNITOR CABLE	535710115
	11.3	SPARK ELECTRODE	537350007
12		CROSS LIGHTER ASSEMBLY - NAT & PROPANE	535670027
	12.1	CROSS LIGHTER INJECTOR - NAT GAS (NOT SHOWN)	535710091
	12.2	CROSS LIGHTER INJECTOR - PROPANE (NOT SHOWN)	531300070
13		CROSS LIGHTER PIPE C/W FITTINGS	535720080
14		GAS GOVERNOR - NAT GAS (NOT SHOWN)	535480015

CONTROLS ARE THE SAME FOR BOTH SIDES OF THE APPLIANCE

#### PRODUCTION ISSUE

SSUE	MOD No	ALTERATION	DRAWN BY	DATE
_	1500	ISSUED FOR PRODUCTION	0.000	0.4.07.41.4
Α	1580		G.SMITH	06/07/16

NO REPRODUCTION OR PUBLICATION OF THIS DRAWING MAY BE MADE AND NO ARTICLE MAY BE MANUFACTURED OR ASSEMBLED IN ACCORDANCE WITH THIS DRAWING WITHOUT PRIOR WRITTEN CONSENT. THIS PROHIBITION IS A TERM OF ANY CONTRACT RELATING TO THIS DRAWING. RIGHTS RESERVED UNDER THE COPYRIGHT ACT 1956 AS AMENDED MY THE DESIGN COPYRIGHT ACT 1968

IF IN DOUBT ASK DO NOT SCALE FIRST ANGLE PROJECTION
UNLESS OTHERWISE SPECIFIED: DIMENSIONS ARE IN MILLIMETERS TOLERANCES:

LINEAR: +0.5mm ANGULAR: ±0.5 DEG BREAK SHARP EDGES



	DRAWN: <b>G.SMITH</b>	PRODUCT G1848X FI	G1848X FRYER - MAXITROL		
	DATE: 06/07/16				
-	57.11.21	TITLE	CONTROL		
	SCALE:	SPARES - CONTROLS			
	MATL:		DRAWING NUMBER	ISSUE	
	THICKNESS:	FINISH:	ADE07/0		
	BIN No:	PART No:	AD52762	Α	